

Glydea™ Range

EXPANDING HORIZONS




Motorization for draperies





## GLYDEA™ BROADENS YOUR HORIZONS

Today, drapery motorization is becoming the standard for hotel rooms, meeting venues, conference centers and luxury homes. With Glydea™, Somfy offers a discreet, flexible and robust solution to serve your imagination and broaden your horizons.



Glydea REVISIONS 8-2011.indd 2 8/19/2011 9:00:32 AM



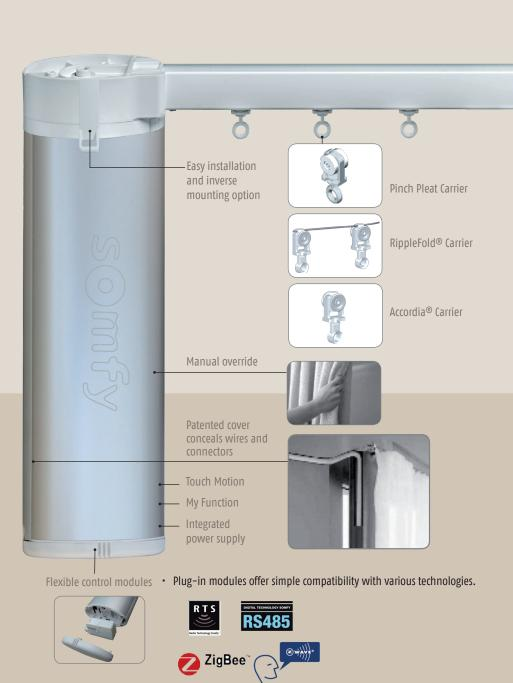
# MAKE ANY SPACE STAND OUT IN TERMS OF IMAGE, USAGE AND FUNCTIONALITY WITH GLYDEA™ MOTORIZED DRAPERIES



- Glydea™ provides a convenient solution for glare reduction and privacy while also reducing energy costs and protecting furnishings from damaging UV rays.
- Glydea™ creates a positive user experience with superior performance, reliability and ease of operation.
- Glydea™ extends the lifespan of draperies by eliminating the damage associated with manual operation.
- Glydea™ is available for all types of draperies such as Pinch Pleat, RippleFold® and Accordia® so regardless of your preference, you can bring your vision to life!
- Glydea™ is compatibile with various types of controls from hand-held remotes, wireless wall switches, table top controls, timers and third-party automation systems.

RippleFold® and Accordia® are registered trademarks of Kirsch.







Heavy duty master carrier

## Glydea™, the difference is in the details

The sophistication of Glydea™ is reflected in the simple form and sleek lines of the motor and the rail.

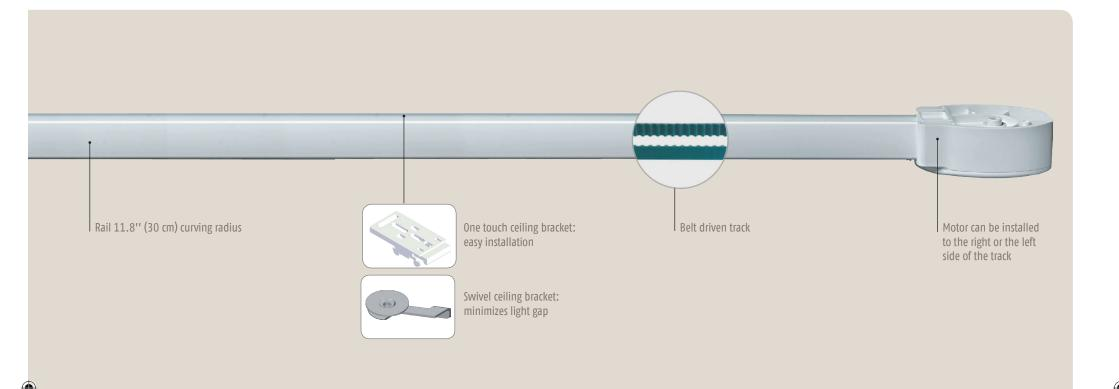
#### Aesthetic

- Patented cover design conceals unsightly cables and protects the connectors and control modules inside the motor.
- · Automatic or adjustable limit setting.
- Rail design and swivel ceiling bracket minimize the light gap.
- Soft start and soft stop.
- Back release function and rail design promote optimal stacking of drapery fabric (available with Glydea™ 35)

## Flexible

 Patented flexible master carrier reduces friction and is adaptable to various drapery types.





### **Easy Installation**

- Spring loaded one-touch hardware
- Motor can also be installed to the right or to the left side of the track.
- Standard or inverse motor mounting available





#### Quiet

 Motor design and the use of a timing belt provides quiet operation (<44dBA)</li>

#### Efficient

- Touch Motion feature allows the user to activate the motorized drapery simply by pulling on the fabric (available with Glydea™ 60e)
- Manual override disengages the motor when drapery is adjusted manually.
   This is ideal for power outages and also protects the fabric from damage.
- My Function allows user to set a preferred drapery openness position for easy access.
- Adjustable speed: 12.5cm/s to 20cm/s

### Glydea™, Somfy quality

5 years international warranty. International certifications.









# Glydea™ offers a flexible solution for every installation

#### Features overview

## Adaptable and Universal

- With one rail, two motors and various control modules, Glydea™ offers a wide range of options for any project requirement.
- Rail up to 36 ft. (10.9m) wide with Glydea™ 60e and up to 30 ft. (9m) with Glydea™ 35
- Available with custom bends and curves
- Wide variety of hardware and accessories for various drapery types including Pinch Pleat, RippleFold® and Accordia®

Motor Dimensions Glydea™ 35 and Glydea™ 60e

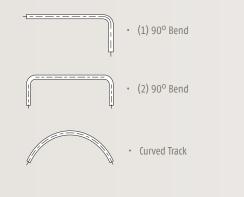


	Glydea™ 35	Glydea™ 60e
Motor unit main features		
Soft start	~	~
Manual operation	~	~
Automatic limits on end stop	<b>✓</b>	<b>✓</b>
Back Release	<b>✓</b>	
Soft stop		~
Intermediate position		~
Touch motion		~
Adjustable limits		~
Speed control & adjustment		~
Control options		
3 normally open dry contacts	~	~
2 normally open dry contacts	<b>✓</b>	~
2 normally open dry contact sequencing mode	~	~
Dry contact individual and group & master control	<b>✓</b>	~
Tandem	~	~
RS485 digital technology	<b>✓</b>	~
Radio Technology Somfy® RTS	~	~
ZigBee <sup>®</sup>	<b>✓</b>	~
Z-Wave®	~	~
Sun control	~	~
Timer control	~	~
Infrared	<b>✓</b>	~
Installation and setting features		
Setting with buttons on motor unit	~	~
Setting with external 3 normally open dry contact switch	<b>~</b>	~
LED indicators	~	_
Motor unit direction change	<b>~</b>	~
Factory reset	<b>✓</b>	~
Inverse mounting	<b>~</b>	~
Tracks / Draperies types		
Side opening	<b>~</b>	~
Center opening	<b>~</b>	~
Asymmetric	~	~
Multiple	<b>~</b>	~
Pinch pleat	~	~
RippleFold® with overlap arm	<b>~</b>	~
RippleFold® with butt arm	<b>~</b>	~
Accordia®	~	_

#### Motorized track main characteristics

	Glydea™ 35	Glydea™ 60e	
Power supply	90 V to 250 V 50/60 HZ		
Amperage	0.5 A	1A	
Average linear speed	20 cm/s	12.5 cm/s to 20 cm/s	
Power consumption	60 W	120 W	
Power cable type	3-wire cable	3-wire cable	
Control connector type	RJ12	RJ12	
DCT control circuit voltage	3.3 VDC	3.3 VDC	
Motorized track noise level	< 50 dB(A)	- <44 dB(A)*	
Certifications	c TUV us, CCC, CE		
Track maximum length	30 ft (9 m)	36 ft (10.9 m)	
Maximum number of junctions	2		
Minimum bending radius	11.8 in. (30 cm)		
Minimum curving radius	11.8 in. (30 cm)		
Side opening max weight	77 lbs./19.6 ft 35 kg./6 m	132 lbs./19.6 ft 35 kg./6 m	
Center opening max weight	77 lbs./19.6 ft 35 kg./6 m	132 lbs./19.6 ft 35 kg./6 m	
Tandem max weight	Contact Somfy		

## Other available rail shapes







Glydea™ offers standard control of dry contact and Infrared and is also compatible with various control technologies using plug-in modules including:

- Radio Technology Somfy<sup>®</sup> (RTS)
- Z-Wave<sup>®</sup>

• RS485

• ZigBee®



#### Radio Technology Somfy® (RTS)

With over 10 million installations worldwide, RTS has become the standard for secure radio technology in the industry. Easily adapt to RTS technology with the RTS plug-in module.

#### **Telis RTS Hand-held Remotes**

Single Channel and Five Channel Hand-held Transmitters



Pure Finish









Lounge Finish 1810650 1810652

#### Telis 16 RTS Transmitter

16 Channel Hand-held with On-screen Display



Pure Silver 1811081 1811082

#### DecoFlex WireFree™ RTS

Single to Five Channel Wireless Wall Switches



Pure Ivory 1810897 1811072 1810830

#### DecoFlex WireFree™

**RTS Table Top** Single to Five Channel Table Top Accessory. Switch sold separetely



Silver 1810972 1811051

#### **Telis 6 Chronis RTS**

6 Channel Programmable Timer with On-Screen display



Pure Silver 1805217 1805218



RippleFold<sup>®</sup> and Accordia<sup>®</sup> are registered trademarks of Kirsch.



Easily adapt to ZigBee® using the ZigBee® plug-in module.

Please contact Somfy for more information regarding ZigBee® control solutions.

> **Dry Contact Switch** Single Channel Switch

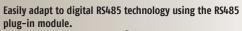


Easily adapt to Z-Wave® using the Z-Wave® plug-in module.

Please contact Somfy for more information regarding Z-Wave® control solutions.



RS485 Technology: Intelligent 2 way communicating motors for easy integration with third party systems.



## **IP Interface**

**Provides control** via the internet



1810870

For additional information about the Glydea™ motor range please call Somfy at 1-877-43SOMFY or visit us at www.somfysystems.com/glydea.



Z-Wave® is a registerd trademark of Zensys, Inc. ZigBee® is a registered trademark of ZigBee® Alliance.

1800219

#### www.somfysystems.com

Somfy Systems, Inc.
North America Headquarters
121 Herrod Blvd
Dayton, NJ 08810
(P) 800 22 SOMFY
(P) 609 395 1300
(F) 609 395 1776

Florida 6100 Broken Sound Pkwy Northwest Suite 14 Boca Raton, FL 33487 (P) 877 227 6639 (P) 561 995 8376 (F) 561 995 7502

California 15291 Barranca Pkwy Irvine, CA 92618 (P) 877 727 6639 (F) 949 727 3775

Somfy ULC Somfy Canada 6315 Shawson Drive Unit 1 Mississauga, Ontario L5T1J2 (P) 800 667 6639 (P) 905 564 6446 (F) 905 564 2679



L-0145

**(** 

© Copyright Somfy Systems, Inc. 8/2011

